


# **ENGINEERING FOR CLIMATE CHANGE**GRADES 6-12 VISUAL SCHEDULE



#### **WELCOME TO NSF NCAR**

#### **SCHOOL VISIT RULES**


- I will use my inside talking voice.
- I will walk slowly.
- I will stay with my group.
- I will go to the front desk if I get separated from my group.
- I will raise my hand to ask and answer questions.
- I will follow my guide's instructions.
- I will ask an adult if I need help.

#### **ARRIVING**

ACTIVITY DONE!

### Prepare for the day by sitting in the lobby.

My guide will share important information for our visit and may divide us into two groups.





Walk quietly down the hallway to the Classroom...





...or explore Exhibits with my guide.





#### **CLASSROOM ACTIVITY**

ACTIVITY DONE!

Find an empty chair at the tables and wait for instructions from my guide.





### Learn about climate change and how engineers play a part.


I can raise my hand to ask and answer questions.





### Build a structure with a group of my peers.

Our guide will give us instructions and materials. I will work with my group to help build a structure in the time limit. We may not finish on time, but I am prepared for this.





#### **CLASSROOM ACTIVITY**

ACTIVITY DONE!

#### **Test our structure.**

I will observe how all structures do during the test. Pieces might fall and the fan might be noisy, but I am prepared for this.





### Redesign the structure after the tests.

I will help my group to redesign our structure for the next test. Additional challenges may be given to groups.





#### Test our structure again.

The wind may be faster, but I am prepared for the extra challenge.





#### **CLASSROOM ACTIVITY**

ACTIVITY DONE!

#### Clean up our materials.

I will help clean up from building our structure.





## Discuss what parts of our structure worked and what did not.

I can raise my hand to ask and answer questions.





#### **EXHIBITS TOUR**

ACTIVITY DONE!

#### **Explore exhibits with our guide.**

The exhibit rooms are big with a lot to see. I will explore quietly and stay with my group.





#### I might see some of these exhibits with our guide or on my own:

#### **How Climate Works**

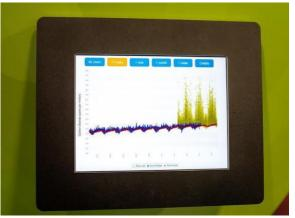
Earth's climate acts like a blanket around the world.





#### **Carbon Dioxide**

Explore measurements of carbon dioxide in the atmosphere.





#### **EXHIBITS TOUR**

ACTIVITY DONE!

#### **Ice Core**

How do we know about past climates?





#### **Choose Our Future**

What can we do to reduce climate change?





#### **Climate Change Impacts**

How does climate change impact people and places around the world?





#### **EXHIBITS TOUR**

ACTIVITY DONE!

#### **Climate Stories**

I can answer the question prompt at this station and hang it up on the wall.





#### Sea of Clouds

I can touch a cloud! It might feel cold or warm.





#### **Theater**

I can watch a video about the weather. It may be loud.





#### LUNCH

ACTIVITY DONE!

#### Eat lunch in the cafeteria...





...or outside in the tree plaza.





We might explore the exhibits and/or outdoor hiking trails if there is time before my group leaves.



